

4TH SUIT FORCING

GAME FORCING LATER IN THE AUCTION

WEST NORTH EAST YOU 1 P 1 A P 2 P 2



4th SUIT FORCING

IN AUCTIONS THAT ARE NOT ALREADY GAME FORCING, THE BID OF THE 4TH SUIT BY RESPONDER WILL BE;

GAME FORCING

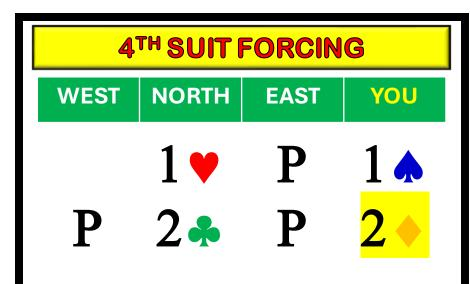
(13+ TOTAL POINTS)

ARTIFICIAL

(COULD BE ANY SHAPE)

SUGGESTING UNCERTAINTY

(ABOUT STRAIN and/or LEVEL)







ONLY IN NON-COMPETITIVE AUCTIONS

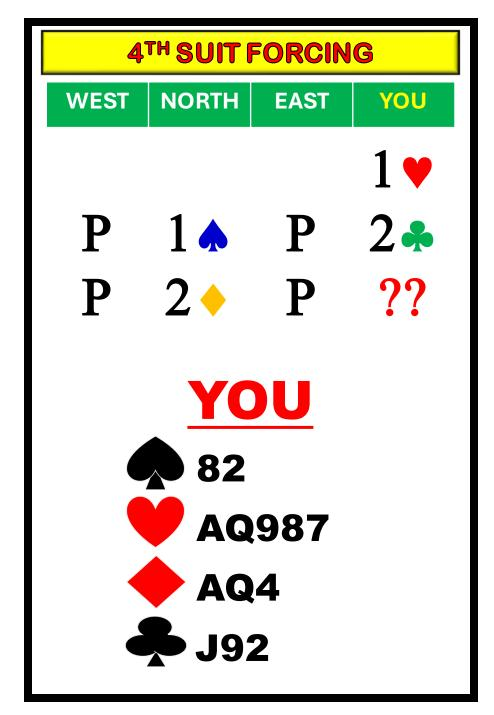
NEVER WHEN EITHER PLAYER HAS PASSED

ONLY WHEN NEEDED

(IF YOU KNOW WHERE YOU BELONG YOU DON'T USE THIS)

NOT USED WHEN ALREADY GAME FORCED

(2/1 AUCTIONS FOR EXAMPLE)



RESPONDING

2 PRIORITIES AS RESPONDER;

1. SHOW 3 CARD SUPPORT

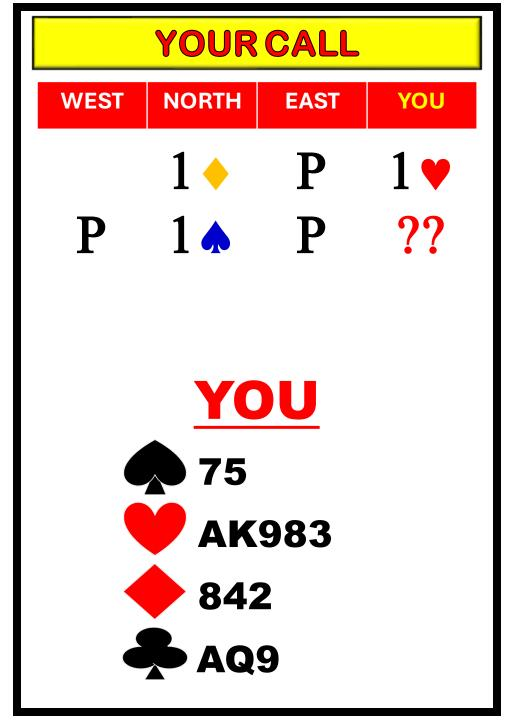
(DO THIS BY BIDDING PARTNER'S ORIGINAL MAJOR SUIT)

2. SHOW A STOPPER IN 4TH

(DO THIS BY BIDDING NO-TRUMP)

**FAILING TO DO EITHER OF THE ABOVE DENIES
BOTH

YOUR CALL WEST NORTH **EAST** YOU ?? YOU **75 AK983** 842 AQ9



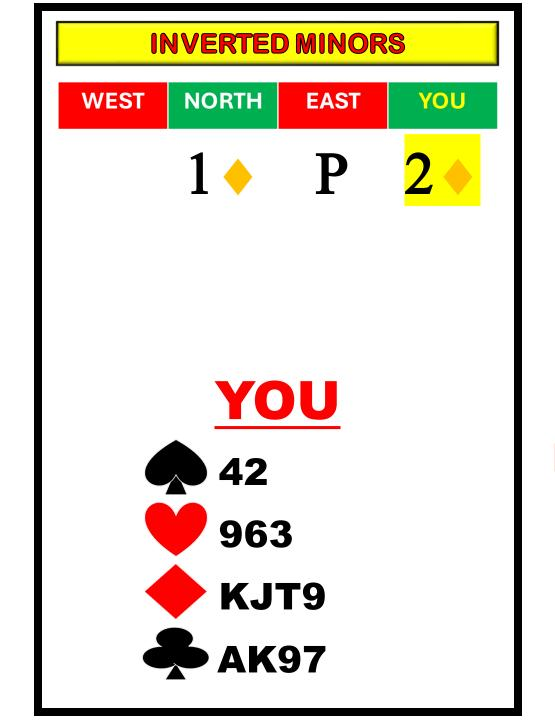
YOUR CALL NORTH **WEST EAST** YOU 1 1 2. ?? P 2 🕶 P YOU 75 **AK983** 842 AQ9





INVERTED MINORS

MARCH 14, 2024



THE SINGLE RAISE

10 + TOTAL POINTS

8+ CARD FIT IN THE MINOR

(5+ cards for a club raise) (4+ cards for a diamond raise)

FORCING TO 3 OF MINOR MIN.

NO 4 CARD MAJOR!

INVERTED MINORS WEST NORTH EAST YOU 1 P 3



THE DOUBLE RAISE

THIS BID WILL BE BASED ON PARTNERSHIP AGREEMENT.

HERE ARE THE TWO
OPTIONS YOU CAN CHOOSE
FROM...

INVERTED MINORS WEST NORTH EAST YOU 1 \(\rightarrow P \)



THE DOUBLE RAISE

(AGREEMENT 1 – PREEMPTIVE)

4 – 7 TOTAL POINTS

9+ CARD FIT IN THE MINOR

(**\$** 6+ cards)

(♦ 5+ cards)

NO 4 CARD MAJOR!

INVERTED MINORS WEST NORTH EAST YOU 1 P 3

YOU 842 J3 QJT92 KJ9

THE DOUBLE RAISE

(AGREEMENT 2 – MIXED)

7 – 10 HIGH CARD POINTS

5+ CARD SUPPORT

NO 4 CARD MAJOR!

OFF IN COMPETITION

"Please bid 3NT with 18 - 19"

INVERTED MINORS

WEST NORTH EAST YOU ??

YOU







KJ3



AJT92



INVERTED MINORS ARE OFF;

IN COMPETITIVE AUCTIONS

If the opponents have made a call before our raise, we do not play the single raise as 10+ any longer!

However, the preemptive raise is still available because we are in a competitive auction ©









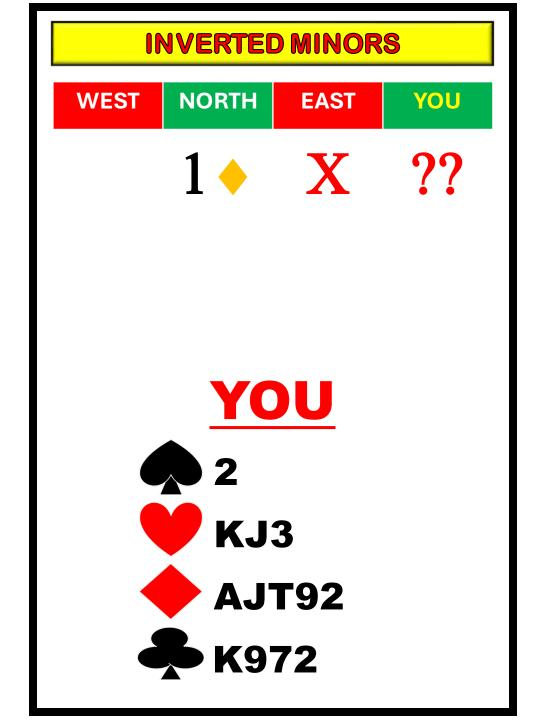




THE CUE - BID RAISE

THIS WILL REPLACE OUR INVERTED MINOR SUIT RAISE IN COMPETITION.





THE REDOUBLE

TWO STEP PROCESS NOW. WE REDOUBLE 1ST TO SHOW OUR VALUES AS 10+.


WE CAN ALWAYS RAISE THE DIAMOND SUIT LATER.





THE PREEMPTIVE RAISE

Our double raise defaults back to this in competitive auctions ©





INVERTED MINORS WEST YQU **NORTH EAST** ?? 1 ♣ P YOU 982 **73 A92** KQJ72

INVERTED MINORS ARE ON; BY PASSED HANDS

INVERTED MINORS

WEST NORTH **EAST**

AÔn

1 🚓

2 • P

??









RESPONDING TO THE SINGLE RAISE

WE ARE USUALLY TRYING TO FIND 3NT

Show your stoppers;







Show your lowest available stopper (up the line)

Both majors stopped;

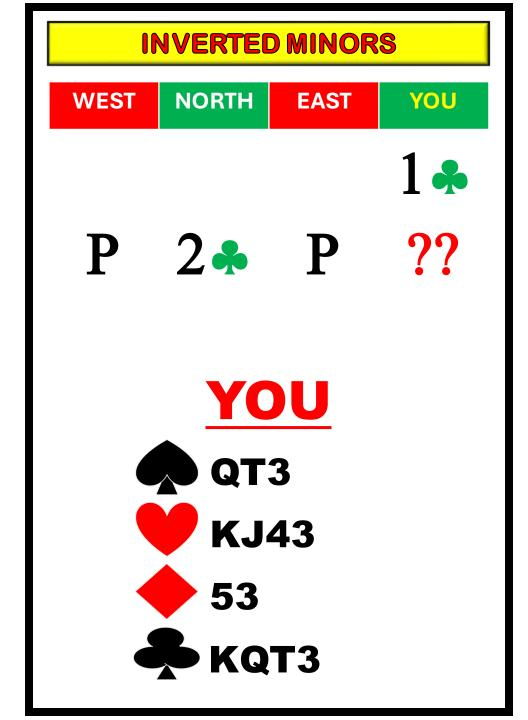


Without any other obvious issues. (if short in other suit you should show stoppers up the line)

Minimum hand;



Not even worth showing a stopper if you have one.



NO INTEREST IN GAME

SOMETIMES WE WILL HAVE OPENED AGGRESSIVELY AND WANT TO SHOW THESE MINIMUMS QUICKLY.

NOTICE YOU ACTUALLY HAVE STOPPERS TO SHOW, BUT WITH THESE BARE MINIMUM HANDS WE SHOULD AVOID DOING SO.

WE ARE TRYING TO CURB OUR PARTNER'S ENTHUSIASM WITH THESE HANDS. IF PARTNER TAKES ANOTHER CALL (i.e. 3D) WE CAN NOW COOPERATE WITH THE EFFORT TO STILL BID A GAME.



INVERTED MINORS NORTH WEST **EAST** YOU 1. ?? 2... YOU **AK86** QJ9


GAME INTEREST

WHEN WE HAVE INTEREST IN BIDDING A GAME OPPOSITE OUR PARTNER'S INVERTED RAISE, WE CAN START SHOWING OUR STOPPERS UP THE LINE.

ON THIS HAND WE HAVE TWO STOPPERS TO SHOW.
DIAMONDS AND SPADES. WE MUST SHOW OUR
DIAMOND STOPPER FIRST! (UP THE LINE).

WE ARE HOPING PARTNER NOW SHOWS A HEART STOPPER SO THAT WE CAN GET TO 3NT (our best possible game almost always in these auctions).





BOTH MAJORS STOPPED

AFTER PARTNER'S INVERTED MINOR SUIT RAISE, WE SHOULD USUALLY BID 2NT WHEN WE HAVE BOTH MAJOR SUITS STOPPED.

THE ONLY TIME YOU SHOULD AVOID MAKING THIS BID IS IF YOU HAVE AN OBVIOUS ISSUE WITH THE 4TH SUIT.

WE ALSO AVOID GIVING AWAY TOO MUCH INFORMATION WITH THE IMMEDIATE 2NT BID. THE OPPONENTS WILL HAVE LESS SPECIFIC INFORMATION WHEN WE BID THIS WAY.



INVERTED MINORS NORTH WEST **EAST** YOU $P 2 \rightarrow P$ YOU **AK82 KT62 A962**

BOTH MAJORS STOPPED

(continued)

THIS IS A HAND THAT WE HAVE AN OBVIOUS ISSUE WITH THE 4TH SUIT AND SHOULD PROCEED MORE CAUTIOUSLY.

SHOW YOUR STOPPERS UP THE LINE AND SEE IF PARTNER WILL COOPERATE.

**NOTE – WITH THIS STYLE IT IS IMPORTANT THAT BOTH PLAYERS KNOW TO KEEP BIDDING STOPPERS.

THE FAILURE TO BID 2NT DIRECTLY WILL NOT ALWAYS DENY STOPPERS IN BOTH MAJOR SUITS.



INVERTED MINORS NORTH WEST **EAST** YOU 1. ?? 2. YOU **AK86** QJ9

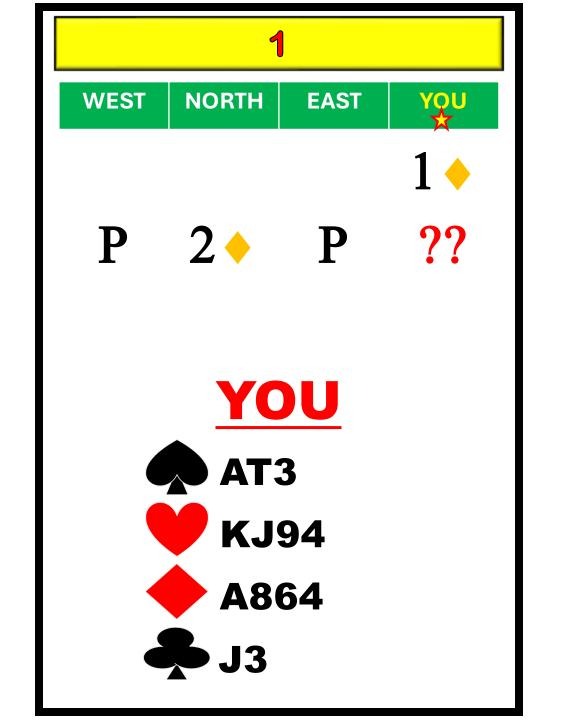
WHEN WE'RE MISSING STOPPERS.

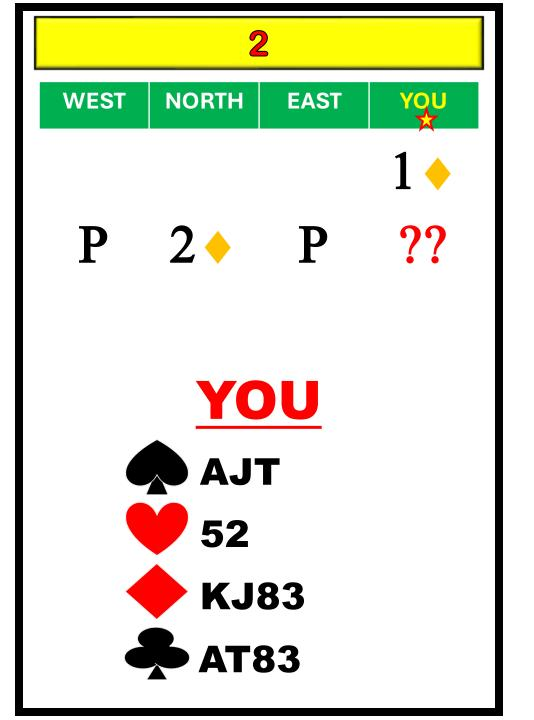
WHEN WE HAVE INTEREST IN BIDDING A GAME OPPOSITE OUR PARTNER'S INVERTED RAISE, WE CAN START SHOWING OUR STOPPERS UP THE LINE.


ON THIS HAND WE HAVE TWO STOPPERS TO SHOW.
DIAMONDS AND SPADES. WE MUST SHOW OUR
DIAMOND STOPPER FIRST! (UP THE LINE).

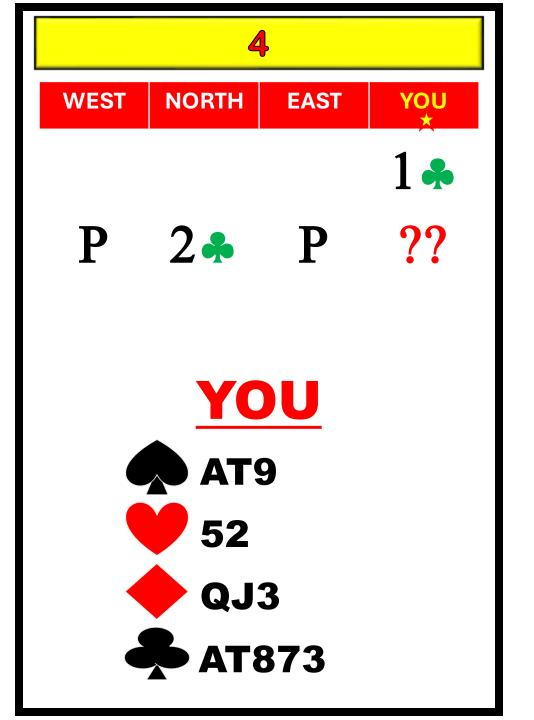
WE ARE HOPING PARTNER NOW SHOWS A HEART STOPPER SO THAT WE CAN GET TO 3NT (our best possible game almost always in these auctions).









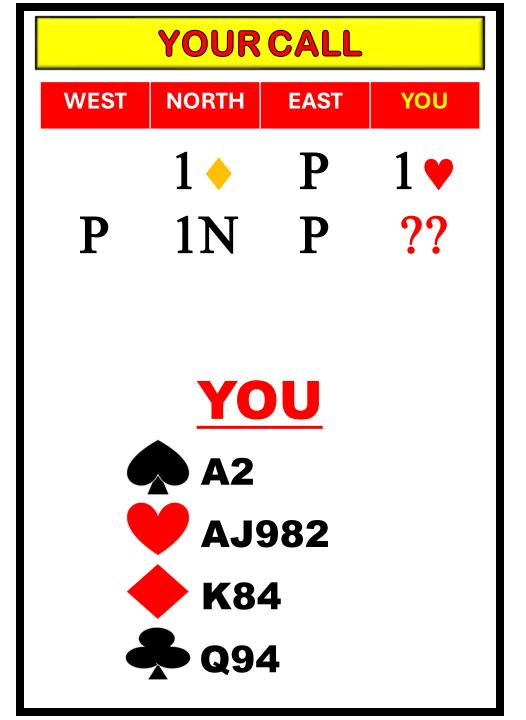


YOUR CALL WEST NORTH **EAST** YOU 1 1. ?? 1N P YOU **AQ975**

82

K84

Q94





BASIC NEW MINOR FORCING

FEBRUARY 8, 2024

NEW MINOR FORCING WEST NORTH EAST YOU 1 1N YOU AJ4

NEW MINOR FORCING

"MINOR – MAJOR – NO-TRUMP"

NEW MINOR FORCING

Shows at least invitational values and the desire to pursue a major suit fit or and/or a higher level contract.

This hand needs to explore a spade fit before committing to game.

NEW MINOR FORCING WEST NORTH EAST YOU 1 P 1 A P 1N P 2



NEW MINOR FORCING

USED AFTER OPENER'S NATURAL NO-TRUMP REBID.

INVITATIONAL +

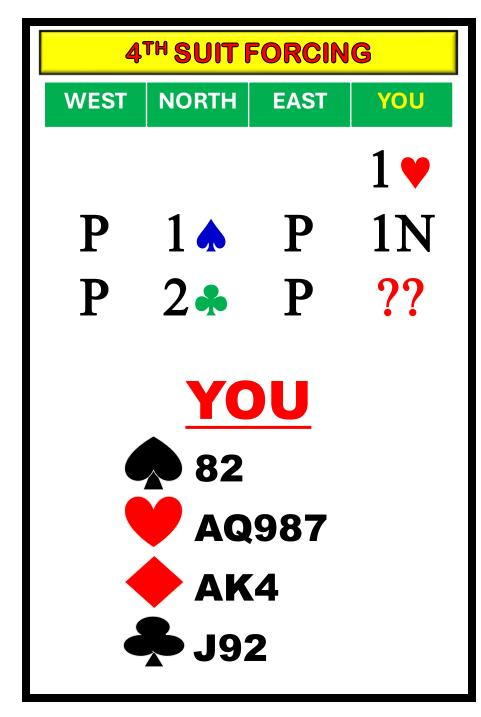
(11+ TOTAL POINTS)

ARTIFICIAL

(THE SUIT BEING BID IS NOT NATURAL)

LOOKING FOR A MAJOR SUIT FIT

(EITHER THE MAJOR THAT HAS BEEN BID OR THE OTHER)



RESPONDING

FIT SHOWING

1. SHOW 3 CARD SUPPORT

(FOR PARTNER'S ORIGINAL MAJOR SUIT IF YOU HAVE IT)

2. SHOW 4 OF THE UNBID MAJOR

(DO THIS BY BIDDING THAT MAJOR SUIT)

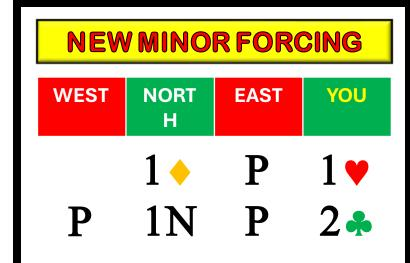
FAILING TO DO EITHER OF THE ABOVE DENIES BOTH

VALUE SHOWING

JUMP TO SHOW A MAX

2. LOWEST LEVEL RESPONSE SHOWS MIN

NEW MINOR vs. 4TH SUIT FORCING

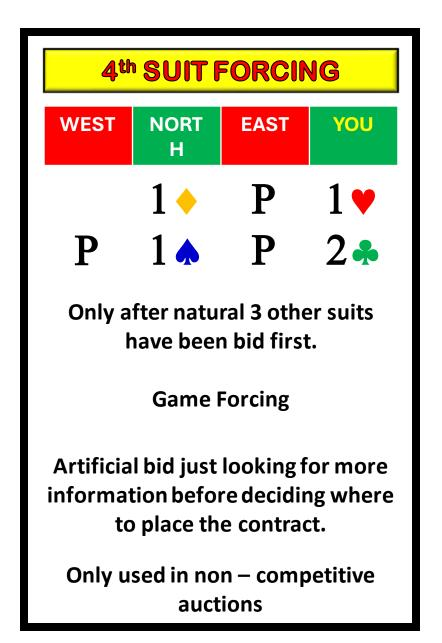


Only after natural no-trump rebids.

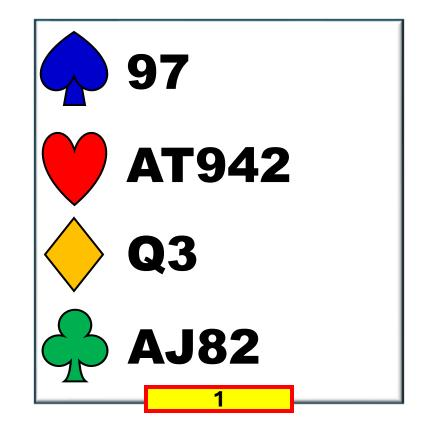
Invitational or better

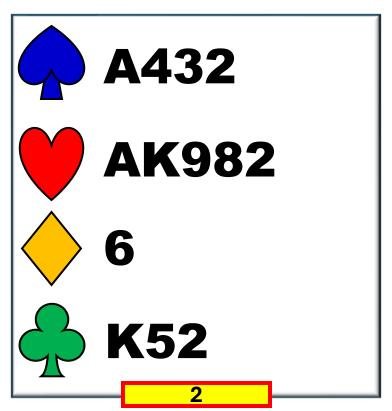
Artificial bid just looking for a major suit fit before going further.

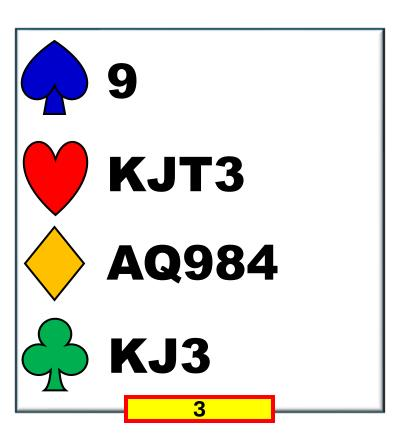
Only used in non – competitive auctions.



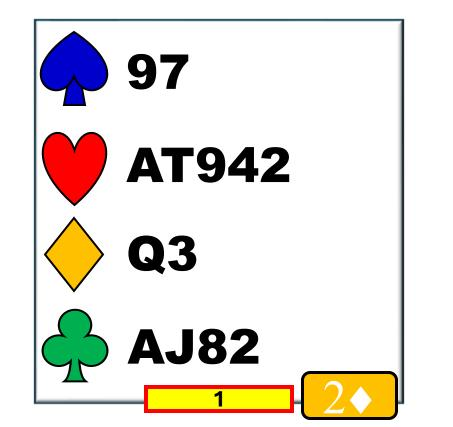
WEST	NORTH	EAST	YOU
	1.	P	1 🕶
P	1N	P	?

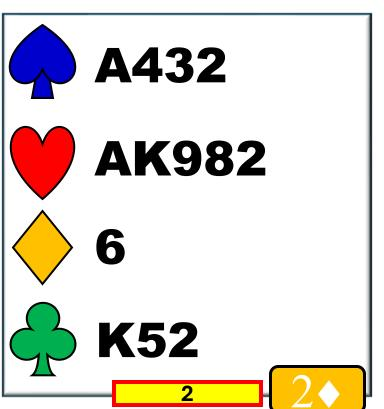


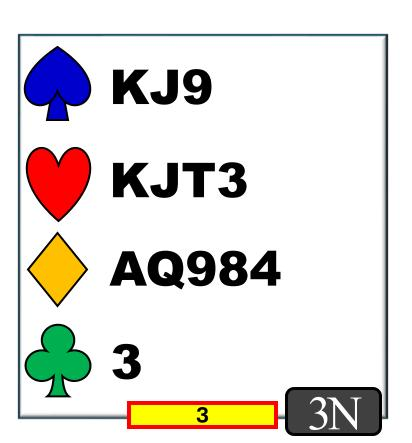




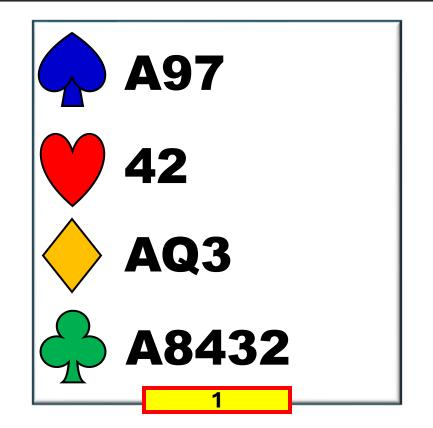
WEST	NORTH	EAST	YOU
	1.	P	1 🕶
P	1N	P	?

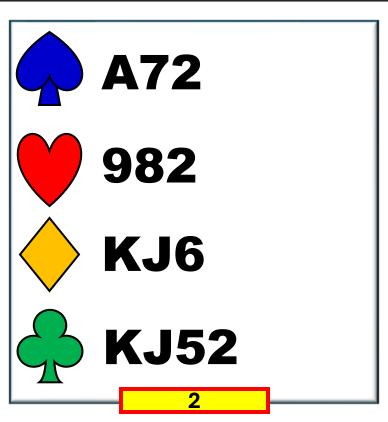


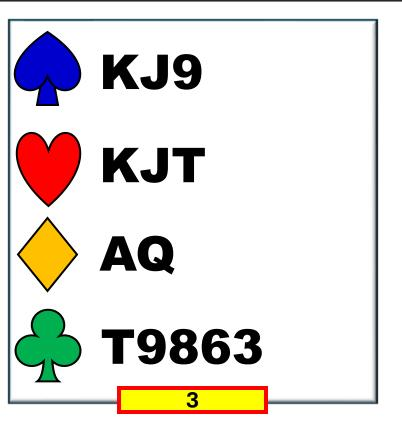




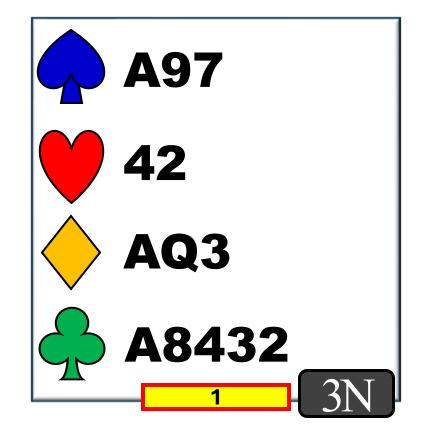
WEST	NORTH	EAST	YOU
	1.	P	1 🕶
P	1 N	P	2 🔸
P	??		






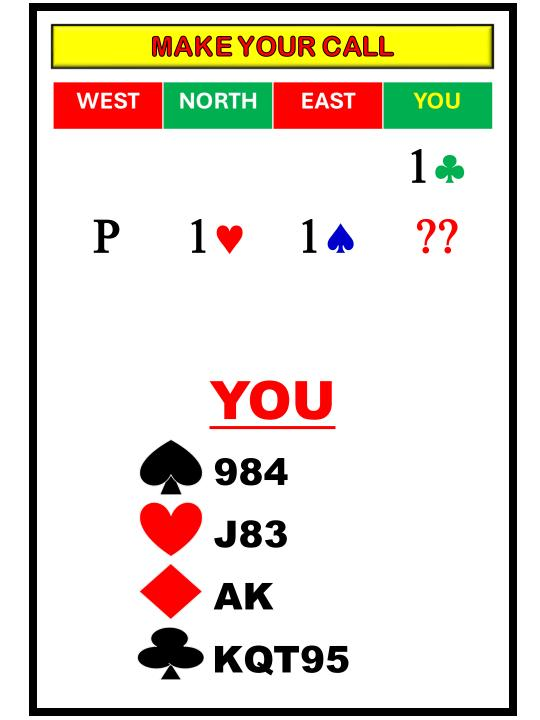


WEST	NORTH	EAST	YOU
	1.	P	1 🕶
P	1 N	P	2 🔸
P	??		









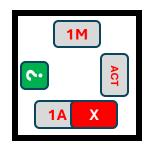
THE SUPPORT DOUBLE

We double here to show partner exactly 3 hearts (3 card support for their suit)

We may not have a fit, but many times this is the call that confirms or denies it for our side.

Failure to make this bid denies 3 card support.

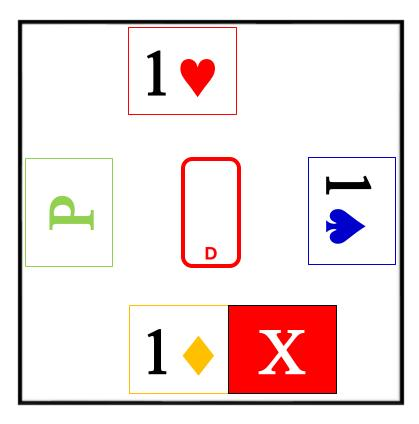




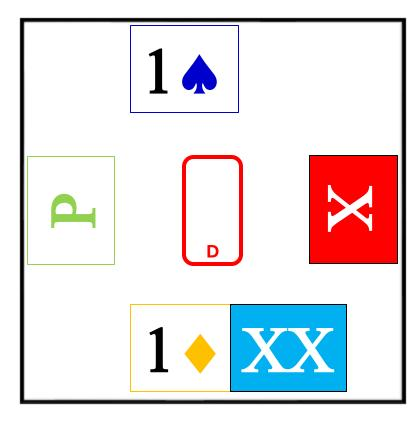
THE SUPPORT DOUBLE

OPENER'S WAY TO SHOW 3 CARD SUPPORT (opener only)

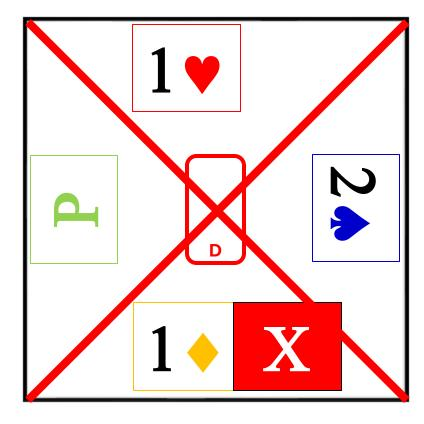
THE SUPPORT DOUBLE



3 CARD SUPPORT FOR HEARTS STILL 12 – 21 pts.



3 CARD SUPPORT FOR SPADES STILL 12 – 21 pts.



NOT A SUPPORT DOUBLE

WE ARE ABOVE THE 2 LEVEL OF PARTNER'S SUIT!

MAKEYOUR CALL WEST NORTH EAST YOU 1. ?? AQ6 **Q94**

RULES FOR SUPPORT

<u>X's</u>

- The OPENING BIDDER is the only person that will ever make a support double.
- We only play support doubles below the 2 level of responder's suit.
- Our range of values is still 12 21 (the support double doesn't limit our hand)
- Failure to make a support double always denies 3 card support!



MAKEYOUR CALL WEST NORTH EAST YOU 1. ?? YOU AQ6 **J94** 86

THE SUPPORT REDOUBLE

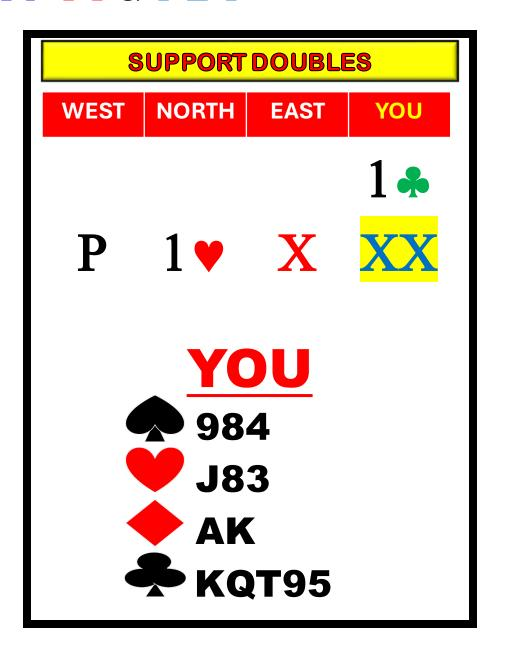
This is the **EXACT SAME AS THE SUPPORT DOUBLE.** The only difference is the action taken by the opponent prior to our bid.

When they bid – Double shows 3 cards When they dbl – Redouble shows 3 cards



THE SUPPORT X & XX





RESPONDING TO SUPPORT X'S

WEST	NORTH EAST		SOUTH
	1 •	P	1 🛦
X	XX	2 🕶	??









RESPONDING TO SUPPORT X'S

WEST	NORTH	EAST	SOUTH
	1 🔸	P	1 🔥
X	XX	2 🕶	??











WE FOUND A FIT

This shows a minimum response with a fit.



LEVEL & STRAIN SOLVED

Don't forget, partner opened! We found our 8 card fit and with this shape, have game!



INVITATIONAL

Just like normal. We want to invite partner to bid game in the suit we found a fit in.



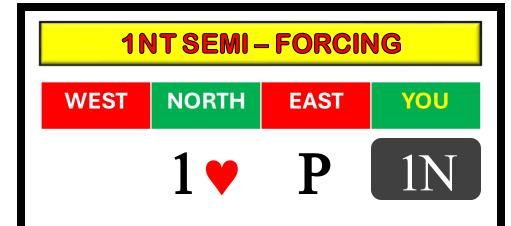
NICE OPTION


We have nothing left to say and are lucky to be able to pass the 2H bid.



1NT SEMI - FORCING

DECEMBER 14, 2023







A RESPONSE OF 1 NO - TRUMP TO A MAJOR SUIT OPENING WILL SHOW;

~6 – 12 TOTAL POINTS

 $(\sim 6 - 11 \text{ if passed hand})$

ALMOST ANY SHAPE

(especially if unpassed hand)

"HIGHLY SUGGESTS" PARTNER BID


(but can be passed)

AUCTION 1

WEST	NORTH	EAST	YOU
	1 🔥	P	??

AUCTION 2

WEST	NORTH	EAST	YOU
	1 🕶	P	??









AUCTION 1


WEST	NORTH	EAST	YOU
	1 🛦	P	??

AUCTION 2

WEST	NORTH	EAST	YOU
	1 🕶	P	??











When we play 2/1 as a game forcing bid, we must use 1NT as our response with some unbalanced hands like



SPECIAL USE

With some really bad 3 card raises, we can go through the 1NT forcing sequence first.



When you bid 1NT over 1H, you are always denying a 4 card spades suit! Don't miss this one ©



Don't forget to evaluate your hand properly once you've found a fit in a suit.

1 NO-TRUMP SEMI-FORCING WEST NORTH EAST YOU 1 \(\text{\text{\$\text{\$O\$}}} \) P ??



FEWER THAN 6 POINTS

We do not always need 6 points to respond to an opening bid by partner. The expert treatment (particularly when non-vulnerable) is to be somewhat aggressive with our responses when we feel we can improve our situation.

Bidding with these types of hands can also be somewhat preemptive to our opponents.

Sometimes partner will make a rebid we don't love, but we will also improve our situation quite often by making one response and then letting it go after a rebid from partner.



1 NO-TRUMP SEMI-FORCING WEST NORTH EAST YOU 1 \(\text{\text{\$\text{\$\text{\$OU\$}}}} \)



"THE BAD RAISE"

The modern method for the direct raise of partner's major (i.e. 1S - 2S) is to play this as a constructive raise. (good 7 - 10).

This is an improvement over our standard methods (single raise = 6 - 10) because it provides a bit more specificity to our raising structure.

With these "bad raises" we start with 1NT and then correct to 2 of partner's major on our next bid.

This method can also serve as another way to preempt the opponents. They are less likely to balance or enter the auction when they think we may not have a fit.



1 NO-TRUMP SEMI-FORCING **NORTH WEST EAST** YOU 1 • P 1N $P \quad 2 \rightarrow P$ YOU **T42** QT4 **K942 J42**

"THE BAD RAISE" STEP 2







THE 3 CARD LIMIT RAISE

These hands can not be shown with one direct bid. So, we must take two steps to show these invitational hands with 3 card spade support to partner.

Step one is to bid 1N (semi –forcing now) and then, if given the opportunity, jump to the 3 level of partner's major with our next bid.



MO-TRUMP SEMI-FORCING WEST NORTH EAST YOU 1 \(\text{A}\) P 1N P 2 \(\text{A}\) P ??



THE 3 CARD LIMIT RAISE FOLLOW UPS

The classic. Just jump to 3 of partner's major to show this invitational raise with 3 card support.



1 NO-TRUMP SEMI-FORCING WEST NORTH EAST YOU 1 \(\text{A}\) P 1 N P 2 \(\text{A}\) P ??



THE 3 CARD LIMIT RAISE FOLLOW UPS

After partner rebids their major suit (always showing 6 cards or longer), our invitational hand becomes much stronger. So, when we see this rebid we jump to game instead of just bidding 3S.



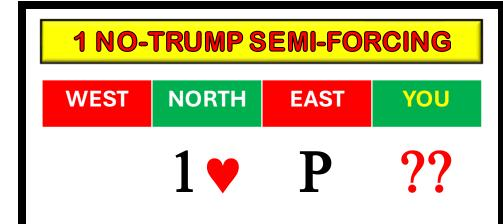
INO-TRUMP SEMI-FORCING WEST NORTH EAST YOU 1 \(\text{\text{\text{\$\chi}\$}}\) P 1 N P 3 \(\text{\text{\$\chi}\$}\) P ??



THE 3 CARD LIMIT RAISE FOLLOW UPS

Sometimes our partner will have a very strong hand and make a jump shift in response to our 1NT bid. In these situations, we have to clarify to partner that our hand is more than a preference for spades. Jumping to 4S now will show this hand to partner.



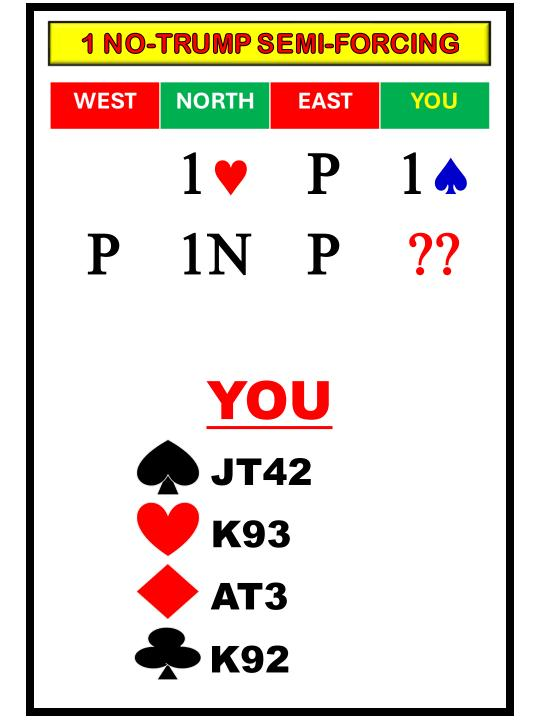




DO NOT BYPASS SPADES

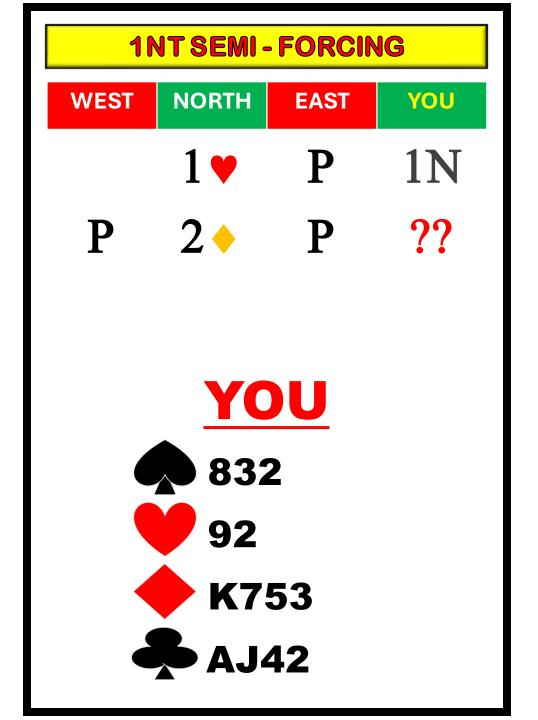
When partner opens 1H, we should not bypass our 4 card spade suit to bid 1NT. Remember, the 1S response is still forcing so we will always have another bid on these auctions. Show your hand naturally and maybe you can find an even better fit with partner in these situations.





MAKE YOUR CALL NOW






TAKING A PREFERENCE

With 2 of partner's major and 4 of partner's minor suit response;

ALWAYS PREFER THE MAJOR SUIT

Partner may only have 3 cards of that minor suit response to our forcing 1NT bid.





1NT SEMI - FORCING WEST NORTH YOU **EAST** 1N ?? 2 YOU 83 QJ3 **AJT9842**

SIGNING OFF

Another 2 step process;


Step 1: Bid 1NT

Step 2: Bid new suit at lowest level

This always says "Stop bidding!".

Shows 6+ cards and less than invitational values.





THIS IS WHY WE PLAY THE 1NT RESPONSE AS SEMI – FORCING

If we were playing the 1NT response as forcing, we would be forced to bid 2C with this hand. Now we get to pass 1NT with a great hand for that contract.

We risk playing 1NT when partner has a 3 card limit raise or some unbalanced hand that had to bid 1NT but, on average, these are rare occurrences.

No system is perfect but, our gains with this treatment far outweigh our potential losses.

We can pass when;

We do not have a 4 card side suit and when we have a minimum opening hand.



TWO OVER ONE

WEST NORTH EAST SOUTH

1 🔥

P

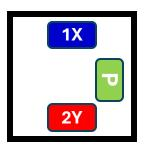
2 🔷



1NT SEMI-FORCING

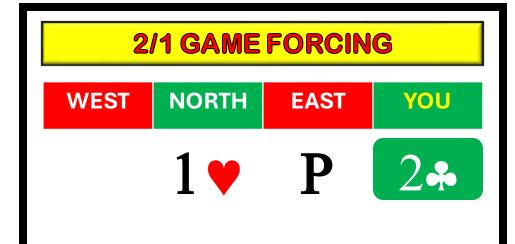
WEST NORTH EAST SOUTH 1 P 1 N





TWO OVER ONE

GAME FORCING AUCTIONS







A NON – JUMP RESPONSE OF A NEW SUIT AT THE TWO LEVEL WILL BE GAME FORCING (13+ points) WHEN;

OUR SIDE OPENS 1D - 1H - 1S

OUR SIDE HAS NOT PASSED

NEITHER OPPONENT HAS BID

(non-competitive auctions)

BASIC 2 over 1 GAME FORCING RESPONSES

WEST	NORTH	EAST	SOUTH	
	1 🔥	P	2.	- 13+ total points with 4+ 🚓
WEST	NORTH	EAST	SOUTH	
	1 🔥	P	2 •	- 13+ total points with 4+ 🔸
WEST	NORTH	EAST	SOUTH	
	1 🔥	P	2 ♥	- 13+ total points with 5+
WEST	NORTH	EAST	SOUTH	•
	1♥	P	2.	- 13+ total points with 4+ 🚣
WEST	NORTH	EAST	SOUTH	
	1♥	P	2 🔸	- 13+ total points with 4+ 🔸
WEST	NORTH	EAST	SOUTH	
	1 •	P	2	- 13+ total points with 4+ 🚓

AUCTION 1

WEST	NORTH	EAST	YOU
	1 🛦	P	??

AUCTION 2

WEST	NORTH	EAST	YOU
	1♥	P	??









AUCTION 1

WEST	NORTH	EAST	YOU
	1 🔥	P	??

AUCTION 2

WEST	NORTH	EAST	YOU
	1 🕶	P	??











2/1 GAME FORCING

We start by showing our 13+ total points and we will support spades next.



13+ points - 4+ diamonds

Note we can **NOT** bid **2H** with this hand because that would show 5+ hearts.



We have a game forcing hand and a major suit fit already. Game Force and raise hearts next.



Shape should dictate your responses. When we later game force with this hand we will be showing **5+Spades**.

AUCTION 1

WEST	NORTH	EAST	YOU
	1 🔷	P	??

AUCTION 2

WEST	NORTH	EAST	YOU
	1 🛦	P	??









AUCTION 1

WEST	NORTH	EAST	YOU
	1 🔷	P	??

AUCTION 2

WEST	NORTH	EAST	YOU
	1 🔥	P	??











2/1 IS NEVER A JUMP!

1 Spade is forcing and shows 6+ points. We will game force later in this auction for



13+ points - 4+ clubs

This is the only 2/1 game force that will start after a 1D opening.



JACOBY 2NT

When we have a 9 card major suit fit and game forcing values we use this



Sometimes we just have odd hands that don't have a clear bid. We know we are supporting spades next so 2C is a means to

an and

WEST	NORTH	EAST	YOU
	1 🌲	P	2 •
P	2 🕶	P	??









WEST	NORTH	EAST	YOU
	1 🌲	P	2 •
P	2 🕶	P	??











4 – 4 is better than 5 – 3! When we have two fits, it's a strong position. We slow down to show non



Don't get distracted by shiny side suits. Show your Major Suit fit as soon as you can!



Sometimes you just have to keep making natural bids to get partner to choose or pattern out further.




It's a good idea to grab NT from our side of the table with this semi-balanced hand with good stoppers.

WEST	NORTH	EAST	YOU
	1 📤	P	2 🚓
P	2 🔥		









WEST	NORTH	EAST	YOU
	1 🔥	P	2 🚓
P	2 🔥		











Slow down with extra values! While in a game force, the slower you go the more you have.



No need to show your heart suit, or to jump. Just show your ability to play No-Trump and see what partner does.



Bare minimum game forcing hand. We've found our fit.
We get to game quickly.



No need to do anything but continue describing your hand.



ONE LEVEL OVERCALLS



8 – 17 pts. 5+ card suit

(the lower your values the better your suit should be)

RAISES & NEW SUITS

WEST	NORTH	EAST	SOUTH
6-10	/ 8+ card	1 🚓	1 ♥
P	^{fit} 2♥	_ P	??
WEST	NORTH	EAST	SOUTH
<10pts	s / 10card	1 ♣	1 💙
P	^{11†} 4♥	P	??
P	114 ♥ NORTH	P	?? souтн
WEST			

WEST	NORTH	EAST	SOUTH
10+/8	+ card fit	1 🚓	1 🔻
P	2 🚣	P	??
WEST	NORTH	EAST	SOUTH
	/ 5+ /	1 ♣	1♥
P for	rcing *	P	??
WEST	NORTH	EAST	SOUTH
7-9/9	9 card fit	1 ♣	1 🔻
P	3 🚓	P	??

^{*}Best to play all new suits forcing by unpassed hands, but you can agree that one level responses are non forcing.



SOUTH

2

??

SOUTH

2

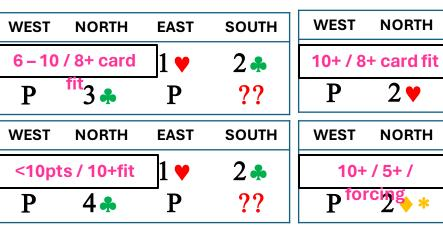
TWO LEVEL OVERCALLS

WEST	NORTH	EAST	SOUTH
		1 •	2 🚓

12 - 17 pts. 6+ card suit

(can be a 5 card suit if on the strong end of the range)

RAISES & NEW SUITS



^{*}Just play this as forcing always @

EAST

P

EAST

P





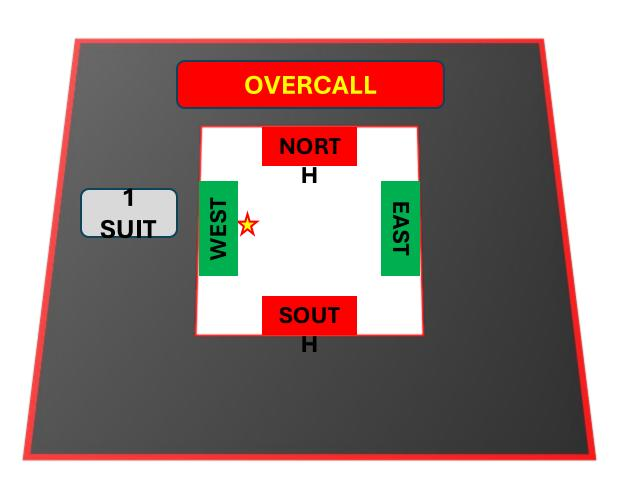
NO – TRUMP **RESPONSES AFTER 1 LEVEL OVERCALLS** 1NT = 8-11(12)2NT = 12-153NT = (15)16 +

AFTER 2 LEVEL OVERCALLS

2NT = 10-12

3NT = 12+

VULNERABILITY MATTERS



NON-VULNERABLE

Expect a wider range of hands from partner


It is important not to punish partner when they are in an aggressive position.

VULNERABLE

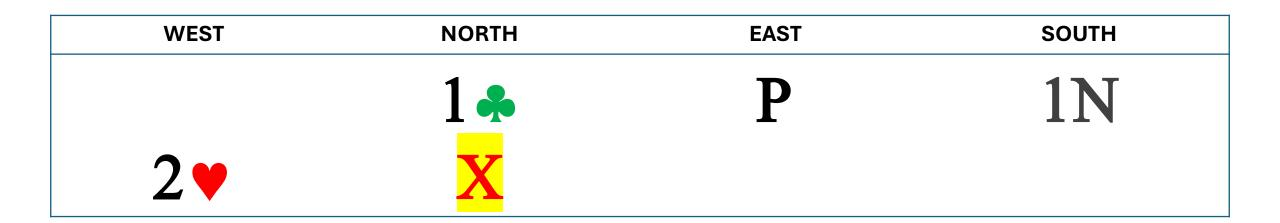
Expect solid overcalls with a tighter range.

Partner should be at their most disciplined in these spots especially above the 1 level!

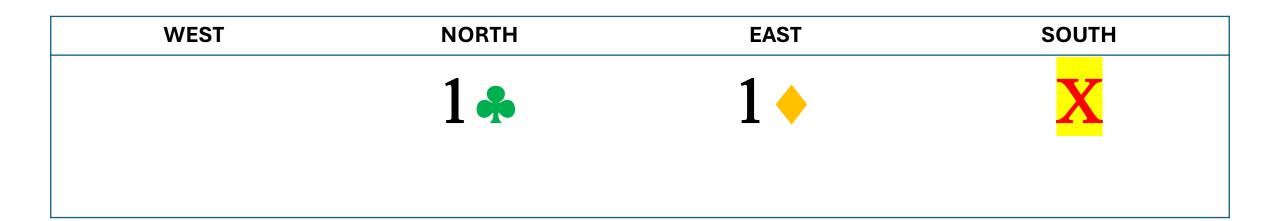
WHAT'S THE DOUBLE?




PENALTY



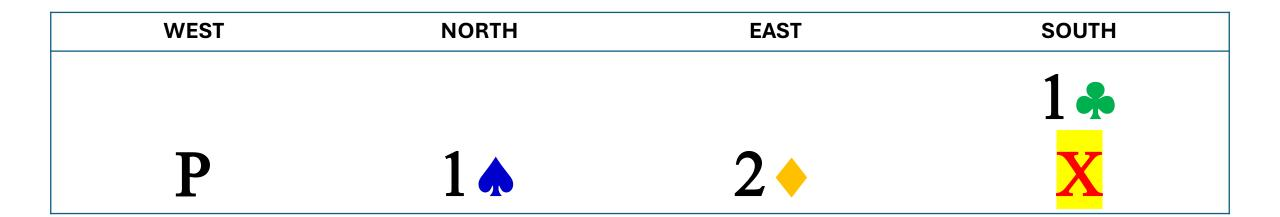
PENALTY




PENALTY



PENALTY




PENALTY




PENALTY



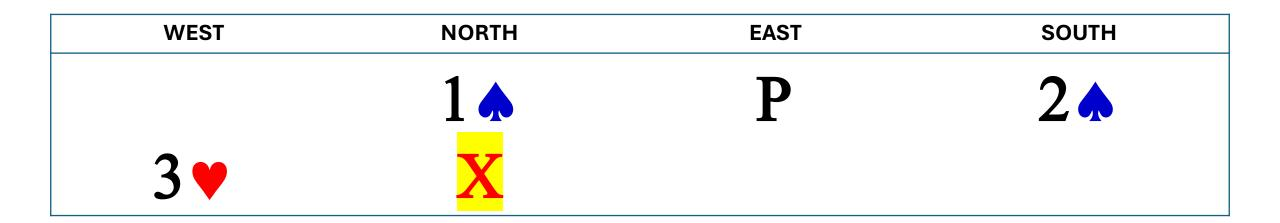
PENALTY



PENALTY



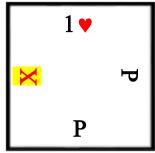
PENALTY

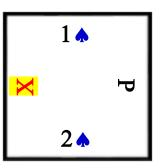


PENALTY

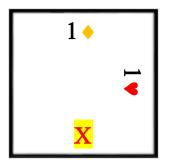
TAKEOUT DOUBLES

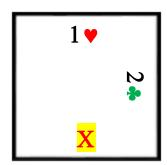






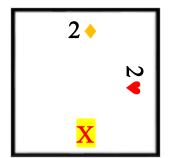
THE NEGATIVE DOUBLE

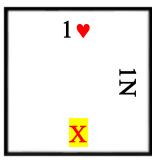


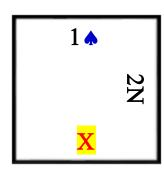




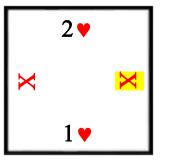
THE PENALTY DOUBLE

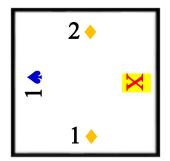




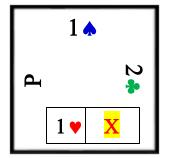


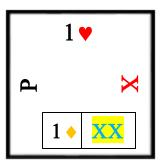
RESPONSIVE DOUBLES



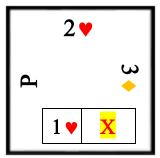


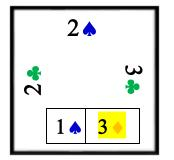
SUPPORT DOUBLES





MAXIMAL DOUBLES





MAKE YOUR CALLS

AUCTION 1

WEST	NORTH	EAST	YOU
	1 ♥	P	??

AUCTION 2

WEST	NORTH	EAST	YOU
	1♥	2 🚓	??











THIS IS ALWAYS THE SAME
6 – 10 TOTAL POINTS
3+ CARDS IN SUPPORT
8 CARD FIT MINIMUM



STANDARD "LIMIT RAISE"

10 – 12⁻ TOTAL POINTS 4+ CARDS IN SUPPORT 9 CARD FIT MINIMUM



THE PREEMPTIVE RAISE

4 – 7(ish)
4+ CARDS IN SUPPORT
9 CARD FIT MINIMUM



THE CUE BID RAISE

10+ TOTAL POINTS
3+ CARDS IN SUPPORT
8 CARD FIT MINIMUM





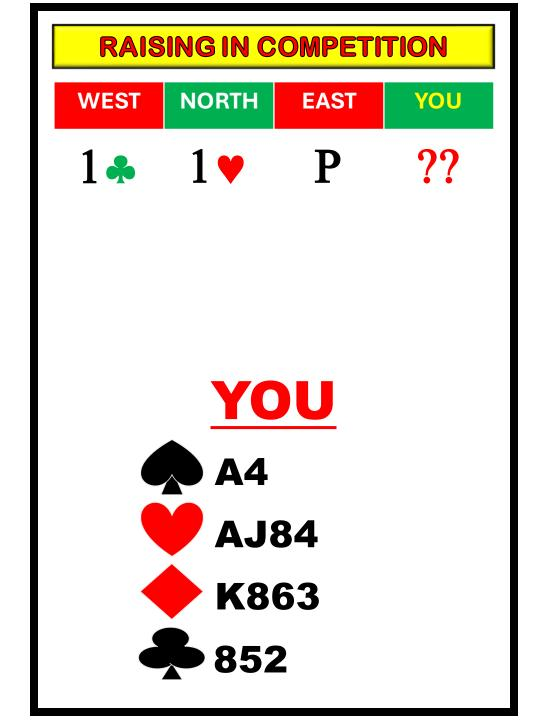
THE CUE BID RAISE

INVITATIONAL+

8 CARD OR LONGER FIT

THE ONLY STRONG RAISE IN COMPETITION!





THE CUE BID RAISE

IS AVAILABLE
WHENEVER BOTH SIDES
HAVE SHOWN A
NATURAL SUIT.
(Opened or Overcalled)





THE PREEMPTIVE RAISE

THE JUMP RAISE
(To the 3 level)
IS NOW AVAILABLE TO
HELP US INTERFERE
WITH THEIR PROCESS.







THE PREEMPTIVE RAISE

4 – 7 (ish) TOTAL POINTS

9 CARD OR LONGER FIT

TOUGH OPPONENTS MAKE THESE BIDS.




BIDDING IN COMPETITION

WEST	NORTH	EAST	YOU
	1.	1 🛦	??











THE CUE BID RAISE
10+ TOTAL POINTS
8 CARD FIT MINIMUM



NEGATIVE DOUBLE
DON'T FORGET THE BASICS.
WHEN YOU HAVE 4 OF THE
OTHER MAJOR YOU SHOW



THE PREEMPTIVE RAISE
4 – 7(ish)
9 CARD FIT MINIMUM



THE NORMAL STUFF
THIS HAND KNOWS WHERE

THIS HAND KNOWS WHERE IT BELONGS. NO NEED TO REVEAL ANYTHING EXTRA.

COMMON DOUBLES YOU **WEST NORTH EAST** YOU 32 AJT9 KJT2 **A96**

TAKEOUT DOUBLES

12+ points

3+ cards in each of the unbid suits

Ideally 2 or fewer in opponent's bid suit (max 3)



COMMON DOUBLES WEST NORTH EAST YOU 1 \ 1 \ ??

YOU









NEGATIVE DOUBLES

ALWAYS RESPONDING TO PARTNER'S OPENING BID.

FOCUSED ON UNBID MAJOR SUITS

*Values needed are based on what level our suit is available to be bid.

1 LEVEL - 6+ pts.

2 LEVEL – 8+ pts.

3 LEVEL - 10+ pts. (inv +)

4 **LEVEL** – 13+ pts.



DOUBLES TROUBLES WEST NORTH EAST YOU 1 Y X P ??

RESPONDING TO THE TAKEOUT DOUBLE

New suit at lowest level 0 – 8 total pts., natural

YOU

832

JT84

Q753

72



DOUBLES TROUBLES WEST NORTH EAST YOU 1 Y X P ??

RESPONDING TO THE TAKEOUT DOUBLE

Jump in new suit 9 – 11 total pts. natural





DOUBLES TROUBLES WEST NORTH YOU **EAST** ?? YOU 32 **T84 AT93 A872**

RESPONDING TO THE TAKEOUT DOUBLE AT THE 1 LEVEL

1 No-Trump
6 – 10 balanced

(no major suit options)

2 No-Trump 10⁺ – 12⁻ balanced

(no major suit options)



DOUBLES TROUBLES WEST NORTH EAST YOU 1 X P ??

RESPONDING TO THE TAKEOUT DOUBLE

Cue - Bid
10+ pts. forcing "tell me
more"

YOU

A832

KT84

753

A7

